

Summer Math Packet for Students Entering 6th Grade

Dear Student:

Please complete this packet and return it to your math teacher on the first day of school.	Work on
your packet gradually. The packet will be graded and will count as your first quiz grade.	Use the
checklist below to help you earn a good grade.	

☐ Hole-punch your packet and put it into a 3-prong folder. Not including it in a folder will result in -10 points from your grade.
☐ Write your name on the front of the folder.
☐ Do NOT use a calculator.
☐ <u>ALL</u> WORK MUST BE SHOWN FOR FULL CREDIT. (Extra paper may be used for work. Please number your problems and include them in your folder.)
Each day your packet is late will result in -10 points from your grade.
No packets will be accepted after September 8.
If you have any questions regarding the summer math packet, please feel free to contact Mrs. Duick at mduick@sfdscs.org .
Sincerely,
Mrs. Duick and Dr. Duick

Addition

Find the sum of the two numbers in each problem. Show all work.

1

1

Decimal Addition:

Remember to line up the decimals before adding. Bring the decimal straight down in your answer.

3 13

Subtraction

Find the difference between the two numbers in each problem. Show all work.

Decimal Subtraction:

Remember to line up the decimals before subtracting. Bring the decimal straight down in your answer.

54

2

Find the product of the two numbers in each problem. Show all work.

13. 65 <u>x 4</u> 14. 42 <u>x 8</u>

15. 84 <u>x 39</u>

Example:

Decimal Multiplication:

Multiply as you would with whole numbers. Count the decimal places in each factor. The product (answer) has the same number of decimal places.

16. .13 70 X

17. 5.1 <u>x 2</u> 18. .108 x 2.5

Division

Find the quotient in each problem. If there is a remainder, state the remainders as R=___. Show all work. Feel free to use a separate sheet of paper.

19.

20.

21.

7)591

12)264

43)2815

Decimal Division:

If the divisor (outside number) is a decimal, you must move the decimal point (using multiplication) to the right until it becomes a whole number. Then, move the decimal in the dividend (inside number) the same number of times. Divide to find your answer (quotient).

Then, move the decimal straight up from the dividend to the quotient. $\frac{quotient}{divisor} \frac{divisor}{dividend}$


Remember, no remainders. 22.

24.

Rounding

Underline the given place value. Look to the right. If this digit is 5 or greater, increase the underlined digit by 1. If the digit to the right is less than 5, keep the underlined digit the same.

23.



Round to the nearest....

25. tenth 0.3479

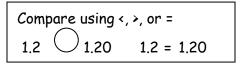
26. hundredth 0.7553

27. whole number 3.268

28. ten 162.21

- 29. thousandth 0.0036
- 30. hundred 990.54

Compare the decimals.



- 31. 0.205 0.23
- 32. 1.03 0.03
- 33. 0.04 0.050

- 34. 0.1 0.1000
- 35. 0.52 () 0.500
- 36. 0.41 () 0.405

Prime Number: A whole number greater than 1 that has only two factors, 1 and itself. Examples: 2, 3, 5, 7, 11, 13, 17, and 19 are all prime numbers.

Composite Number: A whole number greater than 1 that has more than two factors. Example: 8 is a composite number since its factors are 1, 2, 4, 8.

Determine if the following numbers are prime or composite. If the numbers are composite, please list all of the factors.

37. 2	7:	

Exponents

A way to show repeated multiplication by the same factor is to use an exponent. In this example: $2^3 = 2 \times 2 \times 2 = 8$. The small raised three is the exponent. It tells how many times the number 2, called the base, is multiplied by itself.

Solve the following expressions by writing the expanded notation (repeated multiplication) and find the value.

41. 6²

42. 2⁶

43. 3⁴

44. eight squared

45. five cubed

Greatest Common Factor

The greatest factor that two or more numbers have in common (GCF).

- 1. List all the factors of **four** in order
- 2. List all the factors of twenty in order

List all the factors for each number. Circle the common factors.

- 3. List the common factors
- 4. Write the greatest common factor

Finding Common Factors:

4: 1, 2, 4

20: 1, 2, 4, 5, 10, 20

Common Factors: 1, 2, 4 GCF= 4

46.	18 :	
	30 :	
	Common Factors:	Greatest Common Factor:
47.	60 :	
	45 :	
	Common Factors:	Greatest Common Factor:
48.	23:	
	29:	
	Common Factors:	Greatest Common Factor:
49.	56:	-
	72:	
	Common Factors:	Greatest Common Factor:

Least Common Multiple

The smallest nonzero multiple that two or more numbers have in common.

- 1. List the first 6 multiples of 4
- 2. List the first 6 multiples of 6
- 3. List the common multiples
- 4. Write the least common multiple.

Finding Common Multiples:

4: 4, 8, 12, 16, 20, 24

6: **6**, **12**, **18**, **24**, **30**, **36**


Least Common Multiple= 12

50.	8:	
	12 :	
	Common Multiples:	Least Common Multiple:
51.	7 :	
	11 :	
	Common Multiples:	Least Common Multiple:
52.	25 :	
	10 :	
	Common Multiples:	Least Common Multiple:
53.	24 :	
	36:	
	Common Multiples:	Least Common Multiple:


Prime Factorization is a composite number renamed as a product of prime numbers. You may make a factor tree to find the answer. Put final answer in exponent form.


54. 55.

180	



56. 57.

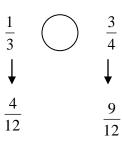




Comparing Fractions

Compare each pair of numbers. Write the correct comparison symbol (<, >, =) in each circle. Make sure you have common denominators before comparing numerators.

Example:



58.

$$\frac{3}{8}$$
 $\frac{5}{8}$

59.

$$\frac{3}{4}$$
 $\frac{3}{8}$

60.

$$\frac{1}{2}$$
 $\frac{4}{8}$

61.

$$\frac{1}{4}$$

62.

$$\frac{3}{5}$$
 $\frac{3}{6}$

63.

$$\frac{7}{8}$$
 $\frac{3}{4}$

Ordering Fractions

Order the following fractions from least to greatest.

64.

$$\frac{3}{8}$$
 $\frac{5}{8}$ $\frac{4}{8}$ $\frac{2}{8}$ $\frac{7}{8}$

65.

$$\frac{1}{5}$$
 $\frac{4}{5}$ $\frac{1}{10}$ $\frac{6}{10}$ $\frac{7}{10}$

66.

$$\frac{1}{2}$$
 $\frac{1}{4}$ $\frac{1}{6}$ $\frac{1}{3}$ $\frac{1}{5}$

67.

$$\frac{1}{2}$$
 $\frac{5}{16}$ $\frac{30}{64}$ $\frac{3}{8}$ $\frac{9}{33}$

Order of Operations

Solve the following problems. Show your work. Be sure to follow the order of operations.

Parenthesis

Exponents

Multiplication or Division: Which ever comes first

from left to right.

Addition or Subtraction: Which ever comes first

from left to right.

Example:
$$8 - 4 \div 2 + 2 = 8 - 2 + 2 = 6 + 2 = 8$$

70.
$$(30 + 8) \times 6 -1 =$$

71.
$$(30 + 8) \times (6-1) =$$

72.
$$(29 - 18) + 14 \div 2 + 6 = 73. 64 \div 8 \times 2$$

74.
$$36 - 5(16 - 11) =$$
 75. $25 + 18 \div 6 - 1 =$ 76. $24 + 6^2 - 1^4 =$

76.
$$24 + 6^2 - 1^4 =$$

Geometry-Who am I? Use the following shapes to answer the questions below.
77. I am a 2 dimensional shape that has four sides. I have four 90 degree angles. I have two sets of parallel lines. I also have two sides that are one length, and my other two sides are a different length.
Who am I?
78. I am a 2 dimensional shape that has three acute angles. All of my sides are the same length. I have no parallel sides.
Who am I?
79. I am a 2 dimensional shape that has four sides. I have two obtuse angles and two acute angles. I have two different sets of parallel sides. I also have two sides that are one length, and my other two sides are a different length.
Who am I?
80. I am a 2 dimensional shape that has 5 obtuse angles. I do not have any sides that are parallel.
Who am I?
81. I am a 2 dimensional shape that has four 90 degree angles. I have four sides that are all the same length. I have two different sets of parallel lines.
Who am I?
82. I am a 2 dimensional shape. My perimeter is also known as a circumference.
Who am I?

Simply Fractions

Simplify the following fractions. If the fractions are improper, change them to mixed numbers then simplify.

Example: $\underline{10} \div 5 = \underline{2}$ 25 ÷ 5 = 5

85.

83. 84.

$$\frac{14}{28}$$

$$\frac{12}{51}$$

86. 87. 88.

$$\frac{34}{48}$$

$$\frac{17}{4}$$

$$\frac{80}{25}$$

Adding Fractions and Mixed Numbers

Add the following fractions. Make sure you have common denominators before adding. Remember, you only add the numerator (top number) and you keep the denominator (bottom number) the same! Simplify your final answers.

Example:

$$\frac{1}{3} + \frac{1}{5} = \frac{1}{3} + \frac{1}{5} = \frac{1}{15} + \frac{3}{15} = \frac{8}{15} + \frac{1}{15} = \frac{8}{15} + \frac{1}{15} = \frac{1}{15} = \frac{1}{15} + \frac{$$

89.
$$\frac{6}{10} + \frac{3}{10} =$$

90.
$$2\frac{3}{8} + 1\frac{2}{8} =$$

91.
$$\frac{1}{9} + \frac{5}{6} =$$

92.
$$\frac{1}{12} + 1\frac{2}{3} =$$

Subtracting Fractions

Subtract the following fractions. Make sure you have common denominators before subtracting. Remember, you only subtract the numerator (top number) and you keep the denominator (bottom number) the same! Simplify your final answers.

Example:

$$\frac{5}{6} - \frac{1}{3} = \frac{5}{6} - \frac{2}{6} = \frac{3}{6} = \frac{1}{2}$$

93.

$$\frac{5}{6} - \frac{3}{6} =$$

94.

$$2\frac{8}{12} - 1\frac{3}{12} =$$

95.

$$\frac{7}{10} - \frac{2}{4} =$$

96.

$$3\frac{4}{5} - \frac{1}{4} =$$

Multiplying Fractions

Multiply the following fractions. Multiply the numerators; then multiply the denominators. Simplify, if necessary.

Example:

$$\frac{3}{5}$$
 x $\frac{5}{9}$ = $\frac{15}{45}$ = $\frac{1}{3}$

97.

$$\frac{3}{4} \times \frac{1}{3} =$$

98.

$$\frac{2}{3} \times \frac{5}{8} =$$

99.

$$\frac{1}{3} \times \frac{2}{5} =$$

100.

$$\frac{7}{8}$$
 x 2 =